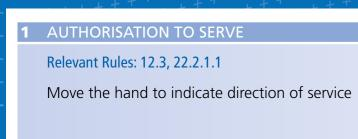
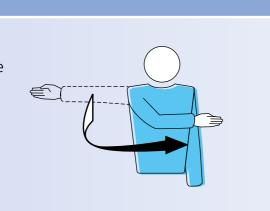


VOLLEYBALL OFFICIAL HAND SIGNALS

REFEREES' OFFICIAL HAND SIGNALS

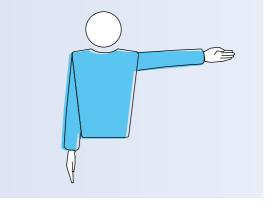




2 TEAM TO SERVE

Relevant Rules: 22.2.3.1, 22.2.3.2, 22.2.3.4

Extend the arm to the side of team that will serve

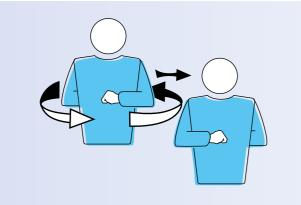


3 CHANGE OF COURTS

Relevant Rule: 18.2

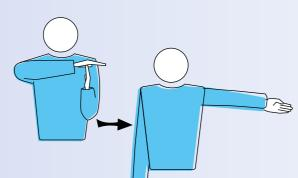
B S

Raise the forearms front and back and twist them around the body



Relevant Rule: 15.4.1

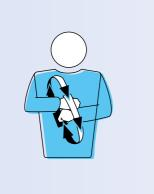
Place the palm of one hand over the fingers of the other, held vertically (forming a T) and then indicate the requesting team



5 SUBSTITUTION

Relevant Rules: 15.5.1, 15.5.2, 15.8

Circular motion of the forearms around each other



6a MISCONDUCT WARNING

Relevant Rule: 21.1, 21.6

Show a yellow card for warning



6b MISCONDUCT PENALTY

Relevant Rules: 21.3.1, 21.6, 23.3.2.2 Show a red card for penalty



7 EXPULSION

Relevant Rules: 21.3.2, 21.6, 23.3.2.2

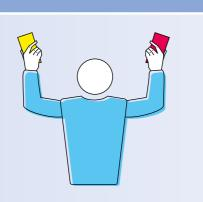
Show both cards jointly for expulsion



8 DISQUALIFICATION

Relevant Rules: 21.3.3, 21.6, 23.3.2.2

Show red and yellow cards separately for disqualification



9 END OF SET (OR MATCH)

Relevant Rules: 6.2, 6.3

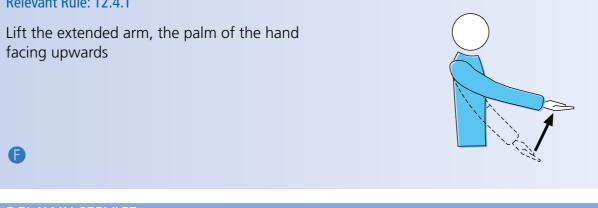
B S

Cross the forearms in front of the chest, hands open



10 BALL NOT TOSSED OR RELEASED AT THE SERVICE HIT

Relevant Rule: 12.4.1



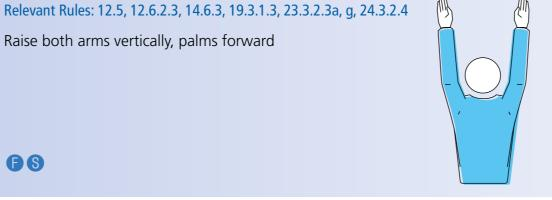
Relevant Rule: 12.4.4

Raise eight fingers, spread open



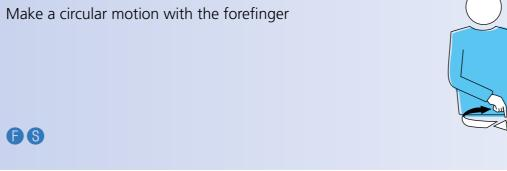
12 BLOCKING FAULT OR SCREENING

Raise both arms vertically, palms forward

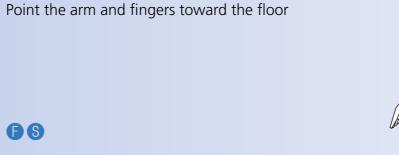


13 POSITIONAL OR ROTATIONAL FAULT

Relevant Rules: 7.5, 7.7, 23.3.2.3a, 24.3.2.2



Relevant Rule: 8.3



15 BALL "OUT

Relevant Rules: 8.4.1, 8.4.2, 8.4.3, 8.4.4, 24.3.2.5, 24.3.2.7

Raise the forearms vertically, hands open, palms towards the body



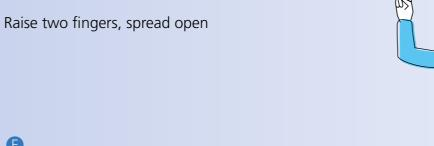
16 CATCH Relevant Rules: 9.2.2, 9.3.3, 23.3.2.3b

Slowly lift the forearm, palm of the hand facing upwards

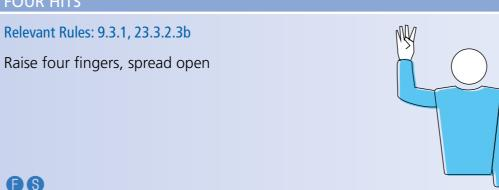


17 DOUBLE CONTACT

Relevant Rules: 9.3.4, 23.3.2.3b

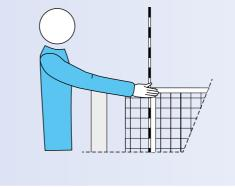


18 FOUR HITS



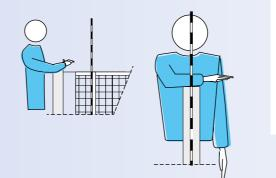
19 NET TOUCHED BY PLAYER - SERVED BALL FAILS TO PASS TO THE OPPONENT THROUGH CROSSING SPACE Relevant Rules: 11.4.4, 12.6.2.1

Indicate the relevant side of the net with the corresponding hand



20 REACHING BEYOND THE NET Relevant Rules: 11.4.1, 13.3.1, 14.3, 14.6.1, 23.3.2.3c

Place a hand above the net, palm facing downwards

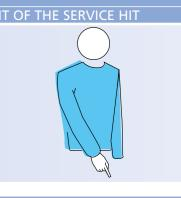


- on an overhand tinger pass by the libero in his/her front zone or its extension: 13.3.6

Make a downward motion with the forearm, hand open

Relevant Rules: 8.4.5, 11.2.2, 12.4.3, 23.3.2.3a, f, 24.3.2.1

Point to the center line or to the relevant line



23 DOUBLE FAULT AND REPLAY

Relevant Rules: 6.1.2.2, 17.2, 22.2.3.4 Raise both thumbs vertically



24 BALL TOUCHED

B S

B S

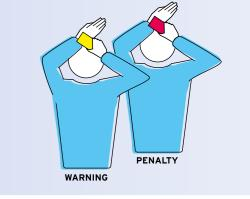
Relevant Rules: 23.3.2.3b, 24.2.2

Brush with the palm of one hand the fingers of the other, held vertically



Relevant Rules: 15.11.3, 16.2.2, 16.2.3, 23.3.2.2

Cover the wrist with a yellow card (warning) and with a red card (penalty)

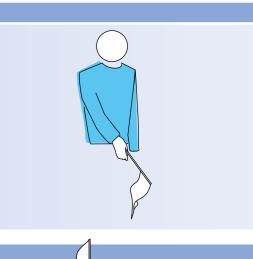


LINE JUDGES' OFFICIAL

FLAG SIGNALS


1 BALL "IN" Relevant Rule: 8.3, 27.2.1.1





2 BALL "OUT"

Relevant Rules: 8.4.1, 27.2.1.1 Raise flag vertically




Relevant Rule: 27.2.1.2

Raise flag and touch the top with the palm of the free hand



4 CROSSING SPACE FAULTS, BALL TOUCHED AN OUTSIDE OBJECT, OR FOOT FAULT BY ANY PLAYER DURING SERVICE Relevant Rules: 8.4.2, 8.4.3, 8.4.4, 12.4.3, 27.2.1.3, 27.2.1.4, 27.2.1.6, 27.2.1.7

Wave flag over the head and point to the antenna or the respective line





5 JUDGEMENT IMPOSSIBLE Raise and cross both arms and hands in front of the chest



Part of